Oroboros O2k-Info

Mitochondrial Physiology Network 14.10(10):1-4 (2017)

Version 10: 2017-11-13 @2015-2017 Oroboros

Updates: http://wiki.oroboros.at/index.php/MiPNet14.10 O2k-Top 10



Top 10 reasons for Oroboros Instruments

Oroboros-Team

Oroboros Instruments

O2k High-Resolution FluoRespirometry Schöpfstr. 18, A-6020 Innsbruck, Austria

Email: instruments@oroboros.at; www.oroboros.at

We summarize 10 compelling reasons for the Oroboros O2k, for collaborating with Oroboros Instruments, and for spreading the good news of the Oroboros MiPNet. 'Top 10' reflects our corporate goals as a network rather than a linear sequence. The numbering, therefore, is largely arbitrary and does not express priorities.



1. High-resolution - only the best is good for science.

2. Long-term experience: The Oroboros O2k was the first commercially available mitochondrial respirometer using a computer for data acquisition. The O2k, therefore, benefits from our extensive

experience with application-specific software development, reflected by the unique standard of DatLab. We are the first to replace



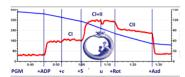
the circulating water thermostat by electronic Peltier temperature control. With many more 'firsts', the O2k is unique for High-Resolution FluoRespirometry (HRFR) and is the world-leading instrument as a result of our continuing innovations. The technical O2k-specifications make it a **'sole source'** instrument.

3. O2k-Workshops on HRFR reflect a long tradition in teaching and practicing instrumental and technical



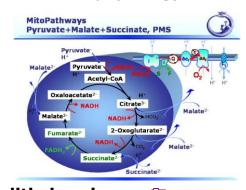
performance, with >125 O2k-Workshops since 1991.

MiPNet14.10 O2k-Top10 2

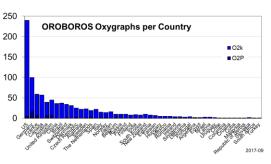


O2k-Workshops are special scientific events, for open exchange of practical and theoretical information, international networking, and providing an introduction into mitochondrial physiology.

O2k-Protocols. The O2k is delivered 4. with a user-friendly O2k-Manual. In addition, scientifically based research protocols and theoretical perspectives provide open access to information, with quality and detail that is frequently lacking in the general literature. Our information strategy open appreciated equally by beginners and experienced users, promoting a **new quality in science**.



5. **World-Wide Mitochondrial Physiology Network - Oroboros** MiPNet. Based on its outstanding quality, the O2k has spread worldwide and is applied internationally leading laboratories in **49 countries**. The O2k-Network ^o is a network of experienced users, open for direct contact between scientists in the expanding field of cell respiration, for immediate



exchange of experience, transfer of user-innovation, and continous optimization of Quality Assurance.



The expanding literature list contains >2,300 O2k-Publications and is a valuable source of references in mitochondrial respiratory physiology.

Service in the service of science. Our world-wide service not limited to technical details, includes scientific advice directly by the

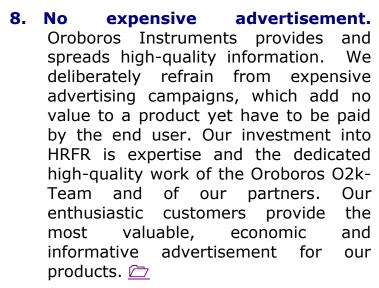
Oroboros-Team of scientists in research and development. By design, the O2k is most economical, with **minimum running costs**.



6. Innovation, continuous development and optimization. Instrumental development is a continuous process advanced bv Oroboros Instruments. Long-term cooperation with our partner (Philipp Gradl, WGT-Elektronik: 02k-FluoRespirometer: NextGen-O2k) Universities of Innsbruck (protocols and biomedical applications) makes us a driving mitochondrial physiology.


MiPNet14.10 O2k-Top10 3

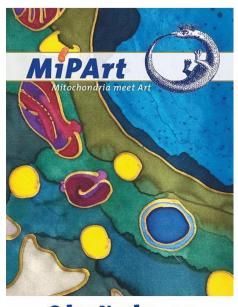
7. No investors involved. Oroboros Instruments Corp. is entirely independent of investors. From the start, therefore, our policy has not been dictated by profit orientation, but aims at a best cost/benefit ratio. The positive feedback from our customers makes possible a sustained development and steady innovation: Cooperation and feedback in science - symbolized by the **Oroboros**.



- 9. Cooperation and Corporate Social Responsibility. Cooperation and CSR are integral to our corporate aims and HRFR, reflected in the quality and sustainability of our products.
- Integrating the spirit of Gentle Science and Scientific Social Responsibility

 Www.bioblast.at
 - Regional and international cooperations with academic institutions:
 MitoFit; MitoEAGLE; Houska Award 2012;
 AltitudeOmics Bolivia (2012); Xtreme Everest (2013); Racing dogs at Iditarod, Alaska (2014).
 - The <u>MiPArt Gallery</u> for jointly translating mitochondrial research into messages for the general community: <u>Mitochondria are bioblasts</u> – the organisms in our cells – Science and Tempo giusto.





Odra Noel (London)



MiPNet14.10 O2k-Top10 4

Bioblast wiki

Integrating the spirit of Gentle Science and Scientific Social Responsibility



Oroboros-Team¹

Bioblast was launched as a glossary and index for High-Resolution FluoRespirometry (Oroboros Instruments: **OroboPedia**) and Mitochondrial Physiology (**MitoPedia**), to find topics quickly, as a dynamic tool for summarizing definitions of terms, symbols and abbreviations - an innovative, collaborative Wiki database^{2,3}.

What is the aim? Bioblast provides a platform for Gentle Science⁴ in the spirit of Scientific Social Responsibility. Catalytically working as an *Information synthase* (see logo³), MitoPedia supports the decentralized evolution of a glossary of scientific terms, for developing a consistent nomenclature in the growing field of mitochondrial physiology. The corresponding category Publications provides a portal for sharing, disseminating and commenting relevant literature in mitochondrial physiology, with context-related filters for references. Bioblast allows the *evolution* of a scientific publication – providing space for open discussions and extensions of an otherwise static *paper*. This applies specifically to the sections of *Methods and Materials*, *Discussion*, and *References*, which may be limited by space in original publications. Detailed information added and edited should be helpful in practice. For example, O2k-Protocols are found now more quickly and users are encouraged to contribute and share their expertise.

How to register? Write to us, and we will register you with your real name, as in a scientific publication. Anonymous or pseudonymous contributions to Bioblast do not follow the scientific attitude of publication. Mail to instruments@oroboros.at for registration or if you need help in editing.

How does it work? We invite scientists, students, and technicians in mitochondrial physiology and pathology to join as 'active users' in the spirit of Gentle Science, to ensure that the Bioblast Wiki will develop into a database of top-quality scientific information. This can be achieved only by an expert-moderated Wiki – with input and feedback of a large benevolent user community of experts in mitochondrial physiology.

All of us can shape the Bioblast Wiki by bringing together scientists working in divergent disciplines, to discuss, to resolve differences, to spread new knowledge and techniques; thus meeting the demand to integrate current developments in the methodologically and conceptually complex field of mitochondrial physiology.

- 1. The Oroboros O2k-Team: http://wiki.oroboros.at/index.php/Oroboros contact
- 2. A *wiki* (Hawaiian, meaning 'fast') is a dynamic and collaborative website. Cunningham Ward: *What is a Wiki*; WikiWikiWeb: http://www.wiki.org/wiki.cgi?WhatIsWiki
- 3. The **Bioblast logo** combines mitochondrial art, from 'ATP synthase congregation' by Odra Noel, with the Oroboros, "the tail-eater" a dragon forming a circle, where 'creation and the created become one in an inseparable process' http://wiki.oroboros.at/index.php/Oroboros.logo
- 4. Gentle Science Shapes the World http://www.bioblast.at/index.php/Gentle Science